

Genie® Z®-34/22 IC

Specifications

Models	Z-34/22 IC	
Measurements	US	Metric
Working height max. ⁽¹⁾	40 ft 7 in	12.54 m
Platform height max.	34 ft 7 in	10.54 m
Horizontal reach max.	22 ft 3 in	6.78 m
Up and over clearance max.	15 ft 1 in	4.6 m
Platform length	2ft 6in	0.76 m
B Platform width	4ft 8in	1.42 m
• Height - stowed	6ft 9in	2.06 m
D Length - stowed	18 ft 7 in	5.66 m
⑤ Storage height	7ft 6in	2.29 m
	13 ft 6 in	4.11 m
(i) Width	6ft 1 in	1.85 m
Wheelbase	6ft 2in	1.88 m
Ground clearance - center	6.5 in	0.17 m

Productivity

1 TOULOUTELY				
Lift capacity max unrestricted	500 lb	227 kg		
Platform rotation	180)°		
Jib length	4 ft	1.22 m		
Vertical jib rotation	139°			
Turntable rotation	355°			
Turntable tailswing	0 in	0 cm		
Drive speed - stowed(2)	3.0 mph	4.8 km/h		
Drive speed - raised	0.68 mph	1.1 km/h		
Gradeability - stowed(2)	45 %			
Tilt sensor activation (front to back/side to side)	2.5°- 4.5°/4.5°			
Turning radius - inside/outside	5ft 11 in/13ft 6 in	1.80 m/4.11 m		
Tires (solid, non-marking)	10×16.5 in	25×42 cm		

Power

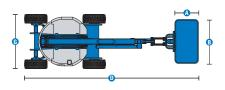
Power	Diesel		
Auxiliary power unit	12V I	OC	
Hydraulic tank capacity	19 gal	71.9L	
Fuel tank capacity	9 gal	34 L	

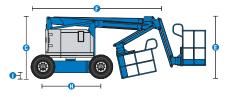
Weight(3) and Floor Loading(4)

Worght and Hoor Educing		
Weight	11,010 lb	4,994 kg
Tire contact pressure	45 psi	310 kPa
Occupied floor pressure (tires)	221 psf	10.58 kPa

Sound and Vibration Levels

Count una Fibration Ecroic		
Sound Pressure level (ground workstation)	81 dBA	
Sound Pressure level (platform workstation)	80 dBA	
Vibrations	8 ft 2 in/s ²	2.5 m/s ²

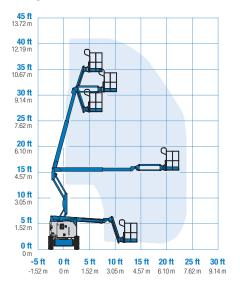




- (1) The metric equivalent of working height adds 2m to platform height. The imperial equivalent adds 6ft to

- (1) The Heithe equivalent of working height adds 21th to platform height. The imperial equivalent adds of to platform height.
 (2) Gradeability applies to driving on slopes and may vary depending on options and machine configurations. See operator's manual for details regarding slope ratings.
 (3) Weight refers to standard configuration and may vary depending on options and/or country standards.
 (4) Floor loading information is approximate and may vary depending on options and machine configurations. It should be used only with adequate safety factors.

Range of motion Z-34/22 IC





Genie® Z®-34/22 IC

SKU: Standard Model

- **Z34IC001C30004:** Z-34/22 IC, 110V, 4WD
- **Z34IC001C30005:** Z-34/22 IC, 220V, 4WD
 - * Build to Order

0p	tion availability	S	S+	Bt0
Power	24.8 hp, 18.5 kW, Kubota D1105, Diesel, T4i/T4f, Stage IIIA/V, CN III	V	V	V
	Cold weather package		0	0
	Engine gauge package			0
	3ft 10in/1.17m steel platform			0
	4ft 8in/1.42m steel platform	V	V	V
	Power to platform, no RCBO	V	V	V
	Power to platform with RCBO		0	0
	Thumb rocker steering	V	V	V
	Air line to platform			0
	Aircraft protection kit			0
	Control box covers		0	0
_	Light Package: drive and work lights			0
Platform	Platform auxiliary top rail			0
Ħ	Platform level cutout		0	0
<u>E</u>	2.2kW AC Generator, 220V/50Hz			0
	4ft/1.2m Jib	V	V	V
	AC Power cord to platform	/	V	V_
	Drive enable system	<u> </u>	V	V_
	Horn	<u> </u>	V	
	Lift Guard Contact Alarm	<u> </u>	V	
	Platform load sense system	<u> </u>	V	
	Proportional controls	V	V	
	Self-leveling platform	V	V	<u> </u>
	Travel alarm package: flashing beacons, descent, travel and tilt alarms	V	V	
	Lift Connect Telematics	V	V	V
	Lift Connect with Access Manager upgrade			0
	Eco32 biodegradable hydraulic oil		0	0
(0)		~	V	V
	Chassis tilt lift function cut-out		0	0
Chassis	Hostile environment kit			0
Jas	2 speed wheel motors	<u> </u>	V	V_
င်	2 wheel steering	<u> </u>	V	
	Chassis tilt drive function cut-out	<u> </u>	V	
	Dual parallelogram lift linkage	<u> </u>	V	
	Hour meter	<u> </u>	V	
	Hydrostatic drive system	V .	V	
	Solid, non-marking tires	V	V	









Zero Tailswing

4W Drive Dual Parallel Linkage





Genie Genuine Accessories(1)

- Lift Tools Productivity Tools
- Lift Connect Telematics
- Tech Pro Link Handheld Device

(1) More accessories available from Genie Genuine Parts.

Product specifications are subject to change without notice or obligation. Photographs and/or drawings herein are for illustrative purposes only. Refer to the appropriate Operator's Manual for instructions on proper equipment use. Failure to follow instructions in the Operator's Manual may result in serious injury or death. The only warranty applicable to our equipment is the standard written warranty applicable to the particular product and sale and we make no other warranty, express or implied. Products and services listed may be trademarks, service marks or trade names of Terex Corporation and/or their subsidiaries in the USA and many other countries. Terex, Genie, Quality By Design, Xtra Capacity, Lift Power, Lift Guard, Lift Tools, Lift Connect and Tech Pro Link are registered trademarks of Terex Corporation or its subsidiaries.

08/22

